



Allan Ekberg, Mayor

INFORMATIONAL MEMORANDUM

TO: Finance and Governance

FROM: David Cline, City Administrator

Vicky Carlsen, Finance Director

BY: Brandon Miles, Business Relations Manager

CC: Mayor Ekberg

DATE: **March 6, 2023**

Updated, March 21, 2023

SUBJECT: Public Works Operations Campus Phase 2, Financing Report (DRAFT)

ISSUE

Follow up on the February 27, 2023 Finance and Governance Committee meeting regarding financing for Public Works Operations Campus, Phase 2. At the meeting the Committee asked staff to provide information on various items. This memo begins the process of creating a consolidated document to address the Committee's questions. The memo below is organized to address the topics staff heard in the Committee meeting. The memo will be updated throughout the Spring to address the items raised by the Committee and new items that might be added as the process continues,

March 21, 2023, Update

Staff has highlighted headings in yellow to reflect area of the memo that have been updated since the March 6, 2023 meeting

BACKGROUND

I. Overview of the Public Safety Plan and Public Works Phase Operations Campus

The following provides a brief overview of the City's recent investment in public facilities over the last 15 years.

Development of the Public Safety Plan

In 2008 the City completed a comprehensive seismic study of city buildings, which was recently updated in 2022. This report found that several buildings, including fire stations and public works shops, would be unusable after an earthquake. It was this study that was the impetus for the City to begin examining how to invest in upgraded facilities, specifically public safety buildings (fire stations, police, municipal court, emergency management and public works functions).

In 2015, after a two-year process, the City Council was presented a report entitled, "Investing in Tukwila: Essential Governmental Services Facilities Plan 2015-2040." The plan recommended the construction and/or replacement of several public safety buildings, including a new justice center to house police, emergency management and municipal court; the replacement of three fire stations; and a combined public works operations facility. The plan also included recommendations for City Hall and the 6300 building.

This final report was presented to the City Council by the Facilities Committee, made up of community members, councilmembers and staff. This Committee recommended a public safety facilities ballot measure, which results in the City Council adopted "Public Safety Plan" to prioritize:

- the construction of three replacement fire stations,
- a new justice center (police, emergency management and municipal court),
- a consolidated public works shop, and
- a funding plan for 20 years of fire apparatus and equipment.

In November 2016 Tukwila voters approved the public safety plan bond measure with 60.5% approval. Funds from the bond measure were used for the new fire stations, fire equipment and apparatus and the justice center. Separately, funding for the public works facilities would come from a variety of sources, including general fund and utility funds.

In 2018, this financing and expenditure plan was updated with the D-20 Model, adopted by the City Council and discussed further below.

In 2018 the City began to identify and acquire land for the public safety plan, based upon the recommendations of the community Siting Advisory Committee. Existing City owned land was used for two of the new fire stations (51 and 52); the City assembled land on Tukwila International Blvd for the Justice Center; and the City acquired three parcels in the north end of the City for a consolidated public works shop. Public Works Operations Campus Phase 1 (hereinafter "Public Works Phase 1") entailed the construction of the west side of the property and moving the City's fleet and facilities functions from George Long to the new site. Public Works Phase 2 will entail work on the east side of the property and will eventually allow the City to move the street and utilities functions from the Minkler Shops to the site, as well as consolidating other functions currently found on other sites, such as spoils storage, etc.

The Justice Center and Fire Station 51 went operational in 2020 and Fire Station 52 become operational in 2021. The Fleet and Facilities building became operational in 2022 (Public Works Phase 1). In 2022, the City Council authorized the test to fit work for the eastern portion of the Public Works Phase 2 - Operations Campus, which will conclude in March of 2023.

The Public Works Operations Campus is the final project remaining from the Public Safety Plan. Funding for design of the Public Works Operations Campus was adopted in the 2023-2024 Budget and construction costs were included the 2023-2028 Capital Improvement Plan starting in 2025.

Financing the Public Safety Plan- the D-20 Model

In 2018, due to cost escalation from market conditions and initial estimates based on incomplete data, the City created options for the Public Safety Plan. Throughout the first half of 2018, the City Council's Finance Committee, together with staff, deliberated on a variety of financing options (A, B, C1, C2 and D) to support the Public Safety Plan. In June 2018, the City Council adopted their recommendation of option D-20 which directed the:

- Construction of two new fire stations (51 & 52) and the Justice Center
- Dedication of \$30 million for land acquisition, building upgrades and master planning for public works shops
- Fire apparatus and equipment funding for ten years
- Issuance of 20-year bonds

 Use of a variety of financial sources (e.g. Limited Term General Obligation Bonds (LTGO), Fire impact fees, land sales and one-time funds, ongoing REET 1, General Fund.)

This long-range model – D20 - (2018-2039) has been updated several times to reflect changing revenues and expenditures.

- 1. All major projects in the D-20 model are now complete as originally anticipated in 2018. The following is a basic overview of the revenue and expenditures to date in the D-20 Model. The work outlined below includes all land acquisition costs (Justice Center, Fire Station 54, and Public Works Operations Campus) construction to date for Fire Stations 51 and 52, Justice Center and Public Works phase 1 (fleet and facilities); interim improvements on Minkler; and planning and test to fit associated with Public Works Phase2. In addition, the initial planning for the Teen and Senior Center was funded from unused budget leftover from the Justice Center and therefore funded from the D-20 model. The only remaining items are finishing the roof and siding updates for the Public Works Phase 1 and the final payment for the 2022 fire engine, which is expected in 2025.
- 2. The D-20 Model accounted for all financial aspects of these projects. Data incorporated two capital project funds, 305 and 306 as well as all debt service funds and other funds that contributed funding sources (general fund, 301, utility funds). Note, revenues are forecasted to be higher than expenditures due to financing costs.
- 3. Other Changes. Sales Tax Mitigation funds were significantly reduced from 2019 to 2020 due to the loss of ongoing Sales Tax Mitigation payments. Council adopted CARES funding for project costs associated with COVID supply chain delays and added Teen/Senior Center planning from unspent Justice Center budgeted funds. Additional general fund and utility fund payments were adopted in 2022 to continue the public safety plan efforts for the consolidated public works shop.
- 4. Assuming a successful annexation vote to the Puget Sound Regional Fire Authority (PSRFA), capital acquisition responsibilities for future fire equipment and apparatus shift to PSRFA in 2025. A portion of the proceeds from completed land sales (Travelers Choice and HealthPoint) and approved (still pending) George Long sale are currently budgeted to support remaining public safety plan financing requirements as well as Public Works Phases 1 and 2.
- 5. Land Sales, originally contemplated in the D-20, are no longer required in their entirety.
 - a. The updated D-20 model (December, 2022) removes future land sales.
 - b. Future City Council direction will be needed on use of land revenue (e.g. lease or sale) for capital facility planning.

D-20 MODE	LF	INANCIAL SN	IAF	PSHOT 2018-2	202	2	
		Original		Updated		Updated	Updated
		June 2018		Dec 2019		Dec 2020	Dec 2022
EXPENDITURES							
Fund 305: Public Safety Plan	\$	114,730,235	\$	122,627,139	\$	120,510,023	\$ 109,804,786
Justice Center	\$	68,570,005	\$	66,864,711	\$	65,747,697	\$ 65,995,940
Fire Stations	\$	30,334,435	\$	39,936,632	\$	38,936,530	\$ 37,791,730
Fire Equipment/Apparatus/Financing	\$	15,825,796	\$	15,825,796	\$	15,825,796	\$ 6,017,117
Fund 306: City Facilities	\$	30,000,000	\$	35,700,000	\$	36,200,000	\$ 43,150,491
PW Shops Phase I		\$30,000,000		\$35,700,000		\$35,700,000	\$36,405,462
Minkler Improvements						\$500,000	\$500,000
Teen/Senior Center							\$395,030
PW Operations Campus Phase 2							\$5,850,000
TOTAL		\$144,730,235		\$158,327,139		\$156,710,023	\$152,955,277
REVENUES							
Voted Bonds (UTGO)	\$	77,385,000	\$	77,997,026	\$	77,997,026	\$ 77,997,026
Councilmanic Bonds (LTGO)	\$	40,000,000	\$	45,500,600	\$	45,500,600	\$ 45,500,600
Fire Impact Fees (Tukwila South- FS 51)	\$	4,750,000	\$	4,750,000	\$	4,750,000	\$ 4,750,000
Fire Impact Fee- ongoing	\$	8,517,000	\$	9,817,000	\$	9,497,000	\$ 8,244,202
Fund 301 Transfer- REET Funds	\$	3,000,000	\$	3,000,000	\$	3,000,000	\$ 3,500,000
Land Sales	\$	15,038,000	\$	13,053,090	\$	13,518,000	\$ 3,014,845
REET 1 - Ongoing Support	\$	12,813,091	\$	12,813,091	\$	12,852,409	\$ 11,000,000
Sales Tax Mitigation			\$	4,017,425	\$	665,909	\$ 665,909
Cares Act					\$	300,000	\$ 497,247
Investment Earning	\$	707,845	\$	1,480,824	\$	1,725,661	\$ 1,626,356
Project Contribution (TeenSenior)							\$ 600,000
Project Contribution (General Fund)	\$	141,854	\$	2,991,854	\$	2,991,854	\$ 5,950,954
Project Contribution (Utility Fund)	\$	141,854	\$	3,791,854	\$	4,291,854	\$ 7,791,854
TOTAL	\$	162,494,644	\$	179,212,764	\$	177,090,313	\$ 171,138,993

Completing the Public Safety Plan – Design and Construction of Public Works Phase 2

The last remaining item in the Public Safety Plan is Public Works Phase 2 Operations Campus in order to move city operations from the Minkler Shops and the Longacres site. The City is still providing critical public works activities at the Minkler Shops under older, inefficient conditions. In addition, as part of the Public Safety Plan the City identified a goal to move all critical facilities out of flood-prone areas and the Minkler Shops is located directly behind a levee that has significant concerns. The Army Corps of Engineers has identified there is a risk of levee failure in the event of a high-water event or earthquake.

Public Works has moved from George Long into Public Works Phase 1. On November 1, 2023 the City takes ownership of the eastside of the property and the Council adopted a lease agreement until March 1, 2025 with the current tenant. The City Council authorized the "test-to-fit" work which developed design options for the entire combined public works site. The "test-to-fit" will provide the City better cost estimates for the final phase of the project.

In March 2023, the "test-to-fit" will be completed and the City Council will be briefed on cost estimates for the full buildout and completion of Public Works Phase 2. The City Council will be asked to move forward with the Public Works Phase 2 design. The 2023-2024 budget includes \$5.85 million for the City to complete the design work and permitting for Public Works Phase 2, with construction anticipated to begin in May of 2025.

II. Public Works Operations Campus, Phase 2 Financing

a. The Next D-20 Model, Public Works Campus Financial Model

The D-20 model was a successful tool the City Council approved to track all expenditures and revenues associated with the construction of the Public Safety Plan. A similar model focused on the Public Works Campus will need to be developed separately from the original D-20 model. The table below is a preliminary overview of the current construction estimates in 2023 dollars, cost escalation, and soft costs.

(\$ millions)		Construction Estim	nates
2023 Estimates	Project Related (Soft) Cost	Construction Costs (2023 dollars)	Total:
Estimated Expenditures (2023 values):	\$ 29,352	\$ 46,835	\$ 76,187
January 2026 Escalation ¹ :	\$ 0	\$7,678	\$7,678
2026 Adjusted Totals:	\$29,352	\$ 54,513	\$ 83,865
		Sources of Fund	ds
	Project Related (Soft) Cost	Construction Costs (2023 dollars)	Total:
2023/2024 Adopted Budget			
Utility Funds:	\$ 3,000	N/A	\$ 3,000
Lease Revenue (eastern public works property):	\$ 980	N/A	\$ 980
306 Fund Balance:	\$ 1,964	N/A	\$ 1,964
Total:	\$ 5,944	N/A	\$ 5,944
2025/2026 CIP	Construction Phase (comerged)	onstruction and soft costs	
Utility Funds (Bond supported):	\$	21,750	\$ 21,750
Councilmanic Bonds:	\$	21,750	\$ 21,750
Lease Revenue (eastern public works parcel):		\$0	\$0
306 Fund Balance:	\$	10,500	\$ 10,500

 $^{^{11}}$ January 2026 is the midpoint of construction. The current schedule has construction commencing on May 1, 2025.

Total:	\$ 54,000	\$ 54,000
Total Additional Funds Needed in 2026:		\$ 23,921
Possible Additional Sources of Revenue	 Enterprise Funds²: Councilmanic Land Sales Revenue (One Time) Land Lease Revenue (Ongoing, Sales Tax Credit Back to Project Permit Fee Credit Back to Projec Grants (One-Time): Federal and/ Decant Facility Capital Contributi REET Funds 	support debt service) (One Time) t (One Time) for State Appropriations

b. Debt, Updated March 21, 2023

i. Bond Capacity

 $^{^{\}rm 2}$ Upon completion of the project, the city will true up all costs associated with Public Works Operation's Campus.

Year	LTGO Debt	UTGO Debt	Total Long- Term Debt	Assessed Value	%Change AV	1.5%	2.5%	Remaining Non-Voted Debt Capacity	Remaining Total Debt Capacity
2017	35,014,277	32,990,000	68,004,277	6,184,943,263	7.31%	92,774,149	154,623,582	57,759,872	86,619,305
2018	48,358,749	31,875,000	80,233,749	6,685,919,176	8.10%	100,288,788	167,147,979	51,930,039	86,914,230
2019	71,439,055	68,405,000	139,844,055	7,351,973,382	9.96%	110,279,601	183,799,335	38,840,546	43,955,280
2020	72,205,534	67,035,000	139,240,534	7,883,057,562	7.22%	118,245,863	197,076,439	46,040,329	57,835,905
2021	73,117,643	66,335,000	142,302,643	8,010,892,032	1.62%	120,163,380	200,272,301	44,195,737	57,969,658
2022	70,734,706	65,375,000	138,650,706	8,970,452,548	11.98%	134,556,788	224,261,314	61,281,082	85,610,608
2023	64,094,790	63,595,000	129,921,790	9,374,122,913	4.50%	140,611,844	234,353,073	74,285,054	104,431,283
2024	59,643,954	61,615,000	123,181,954	9,795,958,444	4.50%	146,939,377	244,898,961	85,372,423	121,717,007
2025	55,602,406	59,210,000	116,426,406	10,236,776,574	4.50%	153,551,649	255,919,414	96,335,243	139,493,008
2026	51,941,964	56,565,000	109,811,964	10,697,431,520	4.50%	160,461,473	267,435,788	107,214,509	157,623,824
2027	48,157,300	53,660,000	102,813,300	11,178,815,938	4.50%	167,682,239	279,470,398	118,528,939	176,657,098
2028	44,231,450	50,485,000	95,403,450	11,681,862,655	4.50%	175,227,940	292,046,566	130,309,490	196,643,116
2029	40,164,314	47,025,000	87,567,314	12,207,546,475	4.50%	183,113,197	305,188,662	142,570,883	217,621,348
2030	36,414,928	43,290,000	79,773,928	12,756,886,066	4.50%	191,353,291	318,922,152	154,869,363	239,148,224
2031	32,218,328	39,270,000	71,488,328	13,330,945,939	4.50%	199,964,189	333,273,648	167,745,861	261,785,320
2032	28,515,314	34,950,000	63,465,314	13,930,838,506	4.50%	208,962,578	348,270,963	180,447,264	284,805,649
2033	24,683,322	30,315,000	54,998,322	14,557,726,239	4.50%	218,365,894	363,943,156	193,682,572	308,944,834
2034	20,723,662	25,360,000	46,083,662	15,212,823,920	4.50%	228,192,359	380,320,598	207,468,697	334,236,936
2035	16,626,052	20,075,000	36,701,052	15,897,400,996	4.50%	238,461,015	397,435,025	221,834,963	360,733,973
2036	12,652,810	14,440,000	27,092,810	16,612,784,041	4.50%	249,191,761	415,319,601	236,538,951	388,226,791
2037	8,926,072	8,440,000	17,366,072	17,360,359,323	4.50%	260,405,390	434,008,983	251,479,318	416,642,911
2038	5,070,838	4,335,000	9,405,838	18,141,575,492	4.50%	272,123,632	453,539,387	267,052,794	444,133,549
2039	1,640,000	-	1,640,000	18,957,946,389	4.50%	284,369,196	473,948,660	282,729,196	472,308,660
2040	-	-	-	19,811,053,977	4.50%	297,165,810	495,276,349	297,165,810	495,276,349
2041	-	-	-	20,702,551,406	4.50%	310,538,271	517,563,785	310,538,271	517,563,785
2042	-	-	-	21,634,166,219	4.50%	324,512,493	540,854,155	324,512,493	540,854,155
2043	-	-	-	22,607,703,699	4.50%	339,115,555	565,192,592	339,115,555	565,192,592

Voted debt cannot exceed the aggregate of: 2.5% for general purposes, 2.5% for parks and open spaces, & economic development, and 2.5% for utility purposes



ii. <u>Annual Debt Service</u>

30 Year Debt Issuance

Interest Rate Payments Per Year Term (Years)		5.00% 1 30	
Total Bond		Annual Debt Service	Minimum General Fund Obligation
	80,000,000	\$5,204,115	\$2,602,057.40
	75,000,000	\$4,878,858	\$2,439,428.82
	70,000,000	\$4,553,600	\$2,276,800.23
	65,000,000	\$4,228,343	\$2,114,171.64
	60,000,000	\$3,903,086	\$1,951,543.05

40 Year Debt Issuance

Interest Rate Payments Per Year Term (Years)		5.00% 1 40	
Total Bond		Annual Debt Service	Minimum General Fund Obligation
	80,000,000	\$4,662,253	\$2,331,126.45
	75,000,000	\$4,370,862	\$2,185,431.04
	70,000,000	\$4,079,471	\$2,039,735.64
	65,000,000	\$3,788,080	\$1,894,040.24
	60,000,000	\$3,496,690	\$1,748,344.83

iii. Interest Rate Variable

30 Year Payments, Based On Interest Rate			Interest Rate	•	
Total Bond	4.50%	5.00%	5.50%	6.50%	7.00%
80,000,000	\$4,911,323	\$5,204,115	\$5,504,431	\$6,126,195	\$6,446,912
75,000,000	\$4,604,366	\$4,878,858	\$5,160,404	\$5,743,308	\$6,043,980
70,000,000	\$4,297,408	\$4,297,408	\$4,297,408	\$4,297,408	\$4,297,408
65,000,000	\$3,990,450	\$3,990,450	\$3,990,450	\$3,990,450	\$3,990,450
60,000,000	\$3,683,493	\$3,683,493	\$3,683,493	\$3,683,493	\$3,683,493

40 Year Payments, Based On Interest Rate			Interest Rate)	
Total Bond	4.50%	5.00%	5.50%	6.50%	7.00%
80,000,000	\$4,347,452	\$4,662,253	\$4,985,627	\$5,655,498	\$6,000,731
75,000,000	\$4,075,736	\$4,370,862	\$4,674,026	\$5,302,029	\$5,625,685
70,000,000	\$3,804,020	\$3,804,020	\$3,804,020	\$3,804,020	\$3,804,020
65,000,000	\$3,532,305	\$3,532,305	\$3,532,305	\$3,532,305	\$3,532,305
60,000,000	\$3,260,589	\$3,260,589	\$3,260,589	\$3,260,589	\$3,260,589

iv. Hypothetical Utility Annual Rent Payments

Assumes a bond of \$70,000,000 per year with fixed payments. Hypothetical total base rent is \$3,000,000 per year, with the utilities responsible for half of the rent cost. As is typical with all commercial leases, the base rent increase on an agreed upon amount. This amount would likely be set by an industry standards.

Hypothetical Rent (50% of estimated rent)	1,500,000		
Annual Cost Adjustment	5.00%		
Year	Total Debt Service	Utility Rent	General Fund Obligation
1	\$4,079,471	\$1,500,000	\$2,579,471
2	\$4,079,471	\$1,575,000	\$2,504,471
3	\$4,079,471	\$1,653,750	\$2,425,721
4	\$4,079,471	\$1,736,438	\$2,343,034
5	\$4,079,471	\$1,823,259	\$2,256,212
6	\$4,079,471	\$1,914,422	\$2,165,049
7	\$4,079,471	\$2,010,143	\$2,069,328
8	\$4,079,471	\$2,110,651	\$1,968,821
9	\$4,079,471	\$2,216,183	\$1,863,288
10	\$4,079,471	\$2,326,992	\$1,752,479

Staff is working on the cost share allocation with the City's utility funds (water, sewer, and stormwater) to ensure that the utilities are paying their fair share for the improvements. This will most likely include the utilities paying rent to the general fund indefinitely for the site. In future years the rent would likely be higher than our debt service to reflect a change in market rent.

c. Construction Delay Costs

Construction is currently anticipated to begin on May 1, 2025, shortly after the existing tenant's lease expires. Current estimates are that for every month in delay the project's construction costs would increase approximately \$300,000 per month.

d. Phasing of the Project

A question came up at the February 27 Finance and Governance Committee meeting regarding a previously discussed phase 3 of the project. This comment seemed to be related to cost management and reducing the scope of the current project.

In 2019 the City Council authorized SHKS Architects to do site design planning for the public works shop site. A copy of the conceptual site design planning, including a three-phased total project is shown in the attachment provided. That proposed phasing would have resulted in the City demolishing and moving out of the Fleet and Facilities building. However, the City Council directed staff not to pursue the three phase plan and to instead plan around the Fleet and Facilities building remaining in its current location. The City Council also provided additional funds to improve the seismic status of the building to be one that can be useable after an earthquake.

Staff has taken this direction from Council and the project does not currently include a third phase and assumes the Fleet and Facility building will remain for the useful life of the building. Staff is working with the SOJ and Miller Hayashi to understand what, if any possible staging might be possible to the current Phase 2 program. However, most of the significant cost items will need to be completed early in the project. There might be some initial cost deferrals for the delaying construction of the proposed decant facility, but these would be cost deferrals and could result in added costs since construction costs would likely continue to rise.

- III. List of City Facilities (Due to space, this was moved as an attachment).
- IV. Monetization of Surplus City Properties (Due to space, this was moved as an attachment).

Attachment "B" is an updated list of properties that the City could monetize. If the vote to the RFA is successful, the City would not have to budget additional fire capital equipment into the D-20 model. This frees up land sales and leases to support other projects, such as the Public Works Operations Campus Phase 2. There is just under \$18 million in potential land sales available to the city over the next five years.

V. Intergenerational (Teen/Senior) Center Update

Information to be added.

VI. Minkler Shops and Levee Issues

Information to be added.

- VII. Public Works Phase 2 Specific Questions
 - a. Can Public Works Phase 2 Be Done in Stages?
 - b. Can spoils be located somewhere else doing design and construction phase?
 - Cost of Operations Campus To Date (Requested by CM Sharp at March 21, 2023 Council Meeting)
 - i. Impacts of Terminating the Project

DISCUSSION

Information to be added.

FINANCIAL IMPACT

Information to be added.

RECOMMENDATION

This is intended to be a dynamic memo to be updated throughout spring to present a comprehensive report to the full City Council.

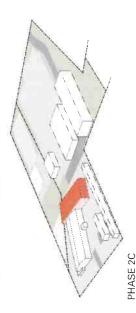
ATTACHMENTS

- SHKS Architects Phasing Outline
- Attachment "A," Current Conditions and Overview of Key City Facilities
- Attachment "B," Surplus Property Sale Opportunities

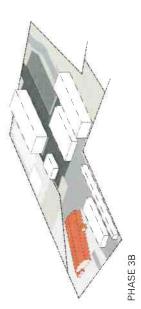
77



HEISER RENOVATION | DEMOLISH LANDSCAPE + COFFEE SHOP | POLICE IMPOUND | SITE WORK | COVERED SPOILS PHASE 1

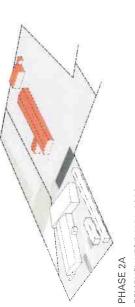


DEMOLISH HEISER PAINT BOOTH | OFFSITE SPOILS REQUIRED

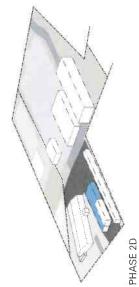


DEMOLISH HEISER BUILDING | OFFSITE SPOILS REQUIRED

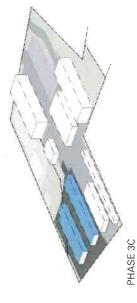
Figure 41, TPW Master Plan - Phasing



DEMOLISH UPS BUILDINGS | SITE WORK

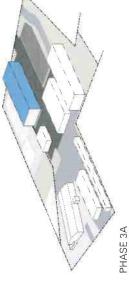


COVERED PARKING | SITE WORK | OFFSITE SPOILS REQUIRED




DECANT + BRINE TANKS | COVERED STORAGE | SPOILS | SITE WORK

ADMIN + SHOPS BUILDING | COVERED MATERIAL STORAGE | INTERIOR + COVERED PARKING | POLICE IMPOUND | SITE WORK



FLEET MAINTENANCE BUILDING | SITE WORK | OFFSITE SPOILS REQUIRED



Attachment "A", Current Conditions and Overview of Key City Facilities

DRAFT, March 13, 2023, March 21, 2023

·					
Notes					
Major Needs			HVAC system needs to be replaced.		
Can be surplus?	N/A	Possibly, if City Hall campus operations were consolidated into other city facilities.	N/A	N/A	N/A
Tis and Capital Costs (Last Ten Years)					
Flood Risk					
Seismic Risk					
Secondary/Backup Use	N/A	Sound Cities Association (tenant)	Emergency shelter.	N/A	N/A
Primary Use	Administration and City Council	Administration (DCD, PW, TIS, City Council meetings, and Administrative Services.)	Parks and Recreation offices; teen and senior activities; and meeting space.	Club house and restaurant for Foster Golf Links	Parks maintenance shops and offices.
Land Sq. ft.	117,774	67,417	35,260	N/A	N/A
Building Sq. ft.	25,159	33,230	557,568	14,656	2,900
Year Built	1979	1980		2004	
Building Name	City Hall	6300 Building	Tukwila Community Center	Foster Golf Club House	Parks Maintenance Facility
Campus	City Hall		Major Parks Facilities		

Attachment "A", Current Conditions and Overview of Key City Facilities

Public Safety Buildings	Justice Center	2021		123,859	Police, Court, and Emergency Operation's Center	Community meeting space.	N/A		
	Fleet and Facilities	2022	23,397	127,125	Public Works Operations, Fleet and Facilities	N/A	N/A	N/A	
	Minkler Shops	1972- 1975	7,480	484,823	Public Works Streets and Utilities.	N/A	Yes, was part of the D-20 financing model.	N/A	Site also includes the P-17 Pond. King County and King County Flood District have expressed an interest in acquiring the property.
	Fire Station 51	2021	11,240	246,878	Fire Station	Community space.	N/A, will be turned over to the RFA, assuming a successful annexation vote.	N/A	
	Fire Station 52	2021	14,650	108,904	Fire Station	Community space, backup emergency operation's center.	N/A, will be turned over to the RFA, assuming a successful	None identified, new construction	Will be transferred to RFA.

Attachment "A", Current Conditions and Overview of Key City Facilities

						annexation vote.	-	
Fire Station 53	1961	5,390	38,860	Fire Station	N/A	N/A, will be turned over to the RFA, assuming a successful annexation vote.	9 in . m c	
Fire Station 54	1997	5264	111,064	Fire Station	N/A	N/A, will be turned over to the RFA, assuming a successful annexation vote.	9 in . m c	Wetland located in rear of property.
	1975	15,519	81,000	Currently being used for police vehicle evidence storage.	None.	Yes, was part of the D-20 financing model.	art N/A.	
	3,330	1971	50,530	Vacant	None	No, deed restrictions limits the City's ability to sell or lease.	N/A s ty	Building is on the same lot at old City Hall and Hazelnut Park.
Old Fire Station 53 (Allentown)	1930	4,608	21,042	Storage	None	Yes, was part of the D-20 financing model.	art 0	Property is not connected sewer.

Attachment "A", Current Conditions and Overview of Key City Facilities

Yes, was part	of the D-20	financing	model.	
None				
166,439 Vacant, some	storage			
166,439				
17,700				
1965				_
George Long				

Attachment "B", Surplus Property Sale Opportunities

Updated, March 21, 2023	:h 21, 2023					
Council Direction	Property Name	Status	Estimated Value	Contract or Final Sales Price	Notes	Budget Allocation
Property Sold or Under Contract	HealthPoint	Under contract with HealthPoint	N/A, under contract.	\$3,850,000	HealthPoint has already paid the City \$2,500,000. The final payment of \$1,350,000 is due by June 30, 2023.	In Fund 302 – Urban Renewal: \$1.85 million to pay off line of credit for Urban Renewal and TIB redevelopment. \$1 million for ERP system, \$1 million
	Travelers Choice	Sold, closed October 26, 2021	N/A, sold.	\$665,000	Part of mitigation measures for impacts with the Justice Center siting.	\$400,000 was budgeted to urban renewal/TIB redevelopment and \$265,000 to the Public Safety Plan (Fund 305)
Council Authorized Purchase and Sale Agreement	George Long	In progress.	\$3,225,000	N/A	Council authorized the Mayor to enter into purchase and sale agreement with King County. Still working to finalize	
Council Previously Briefed on Likely Surplus	Old Allentown Fire Station	Not yet started.	\$200,000	N/A		

Attachment "B", Surplus Property Sale Opportunities

	Sorrendo	Begin preliminary	\$2,000,000	V/N		Praviously
	Parcel	discussions about)	•		allocated to Public
		bringing property to				Safety Plan; should
		market.				annexation to the
						PSRFA occur these
						funds would not be
						needed for the
						Public Safety Plan.
						Not budgeted since
						Council has not
						given direction.
	Old Fire Station	On hold.	\$2,300,00	N/A	Police is currently	Previously
	51				using the building	allocated to Public
					for vehicle evidence	Safety Plan; should
					storage.	annexation to the
	Newporter	Not yet started.	\$1,000,000	N/A		PSRFA occur these
•	Minkler Shone	Have had preliminary	\$4 200 000	N/A	Cannot be sold until	finds would not be
		discussions with Kind	000,000,		decision is made	needed for the
		County Flood District			regarding Public	Public Safety Plan.
					Works Phase 2.	Not budgeted since
						Council has not
						given direction.
Additional	Old Fire Station	A/N	A/N	W/A	Deed restriction on	
Properties,	52				property limits the	
No Council					City's option with	
Direction Yet					the property;	
					required to stay in	
					community use.	
					Building will likely	
					need to be	
					demolished and the	
					City will look at city	
					other opportunities	

Attachment "B", Surplus Property Sale Opportunities

					with the property to	
					expand Hazelnut	
					park.	
63	6300 Building	Not yet started.	\$4,000,000	N/A	Council has not	Funds have not
					previously been	been allocated,
					briefed on possible	decision would
					surplus of 6300	need to be made
					building. Until staff	regarding
					can be consolidated	consolidation of city
					into other buildings,	staff into City Hall
					the City cannot	or other City facility.
					surplus. Staff has	
					been looking for	
					tenants to lease	
					vacant office space.	
Star	Star Nursery Site	On hold	\$880,000	N/A	This property was	Funds have not
					purchased for the	been allocated.
					relocation of Fire	
					Station 54, but	
					construction of the	
					station was	
					deferred. The site	
					was also identified	
					as a possible site	
					for a future	
					teen/senior center.	